INFLUENZA REPORT

2021-22 Influenza Season Week 20 — Week Ending 5/21/2022

LOCAL **SUMMARY**

ILI activity level:

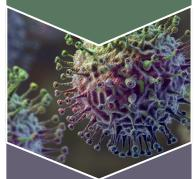
Minimal

Weekly hospitalizations:

<5

Weekly ILI rate:

2.2%



Influenza-like Illness (ILI)
is defined as fever
(temperature of ≥ 100° F
[37.8° C]), cough, and/or a
sore throat without a
known cause other than
influenza.

INFLUENZA ACTIVITY IN DAVIS COUNTY

Influenza activity in Davis County is currently at a *minimal* level. The school absentee rate for Week 20 (4.84%) is slightly higher when compared to the 5-year average (see Figure 1). There were less than five influenza-associated hospitalizations reported in Week 20. Updated influenza-like illness (ILI) rates for this season can be found in Figure 2.

Figure 1. Elementary School Absence Rate, Davis County, 2021-22, 2019-20, 5-Year Average

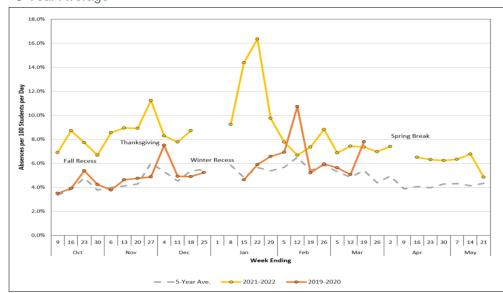
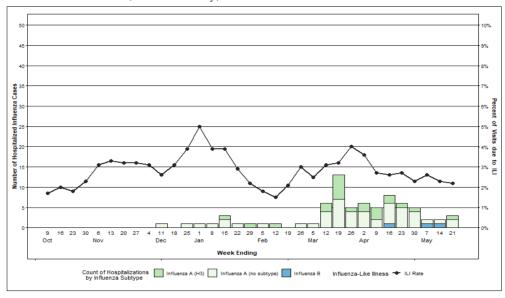


Figure 2. Influenza-like-Illness rate and Hospitalized Influenza Cases, by subtype and admission date, Davis County, 2021-22



INFLUENZA ACTIVITY IN UTAH*

Utah's influenza severity was estimated at a *low* level during Week 20. There were 17 hospitalized influenza cases reported during Week 20 in the state of Utah, with a total of 954 hospitalizations so far this season.

Surveillance data for influenza testing in laboratories across Utah indicate that 282 specimens were positive for influenza during Week 20. The predominant virus currently circulating in the community is influenza A (H3N2).

*For more information regarding influenza activity in Utah, please

visit: https://bit.ly/3qPBrtH.

Table 1. Influenza Positive Specimens Tested by Utah Laboratories, 2021-22

Positive Specimens by Type/Subtype	Current Week		Season-to-Date	
	Number	%	Number	%
Influenza A (2009 H1N1)	0	0.0%	1	0.0%
Influenza A (H3)	19	6.7%	1,576	9.8%
Influenza A (no subtype)	260	92.2%	14,469	89.6%
Influenza B	3	1.1%	110	0.7%
Total	282		16,156	_

INFLUENZA ACTIVITY IN THE UNITED STATES**

During Week 20 influenza viruses continue to circulate and activity is increasing in parts of the country. Thirty-five states (including Utah) reported *minimal* activity, nine states reported *low* activity, four states reported *moderate* activity, and two states reported *high* activity (see Figure 3).

Collaborating clinical laboratories across the United States reported that 6.4% of respiratory specimens tested were positive for influenza in Week 20. Of those, 99.6% were typed as influenza A and 0.4% as influenza B.

In the United States, the number of hospital admissions with laboratory confirmed influenza that were reported to HHS Protect have remained approximately stable over the past four weeks. CDC continues to recommend that everyone ages 6 months

(May 15 — May 21, 2022)

and older get a flu vaccine as long as flu activity continues. The vaccine this season for the H3N2 viruses identified so far are genetically closely related, but there are some antigenic differences that have developed as H3N2 viruses have continued to evolve.

**For more information regarding influenza activity nationwide, please visit: https://bit.ly/3Lu3Hcm

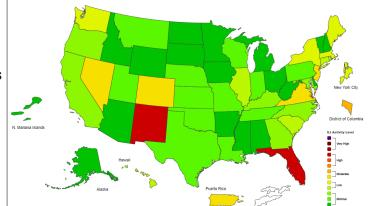


Figure 3. Weekly Influenza Activity Estimates, Week 20

Davis County Health Department Communicable Disease & Epidemiology

22 S. State Street · Clearfield, ŪT · 84015 801-525-5200 (phone) · (801)525-5210 (fax) www.daviscountyutah.gov/health



VACCINE INFORMATION

CDC recommends that all persons older than 6 months of age receive an influenza vaccine by the end of October.

Flu shots are available at Davis County Health Department at no out-of-pocket cost for those *with* contracted health insurance.

For those *without* insurance:

- Adults (19—49) can receive the flu shot for \$35.
- Adults and Seniors (50+ years) can receive the flu shot for \$70.
- Children and adolescents (<19 years) may receive the vaccine for an \$8 fee.

For additional information, call the Immunizations Hotline at (801) 525-5020.

